# Beliefs about willpower determine the impact of glucose on self-control

Veronika Job<sup>a,1</sup>, Gregory M. Walton<sup>b</sup>, Katharina Bernecker<sup>a</sup>, and Carol S. Dweck<sup>b,1</sup>

<sup>a</sup>Department of Psychology, University of Zurich, 8050 Zurich, Switzerland; and <sup>b</sup>Department of Psychology, Stanford University, Stanford, CA 94305

This contribution is part of the special series of Inaugural Articles by members of the National Academy of Sciences elected in 2012.

Contributed by Carol S. Dweck, July 18, 2013 (sent for review January 19, 2013)

Past research found that the ingestion of glucose can enhance selfcontrol. It has been widely assumed that basic physiological processes underlie this effect. We hypothesized that the effect of glucose also depends on people's theories about willpower. Three experiments, both measuring (experiment 1) and manipulating (experiments 2 and 3) theories about willpower, showed that, following a demanding task, only people who view willpower as limited and easily depleted (a limited resource theory) exhibited improved self-control after sugar consumption. In contrast, people who view willpower as plentiful (a nonlimited resource theory) showed no benefits from glucose—they exhibited high levels of self-control performance with or without sugar boosts. Additionally, creating beliefs about glucose ingestion (experiment 3) did not have the same effect as ingesting glucose for those with a limited resource theory. We suggest that the belief that willpower is limited sensitizes people to cues about their available resources including physiological cues, making them dependent on glucose boosts for high self-control performance.

self theories | implicit theories | ego depletion | cognitive performance

"Ideas set free beliefs, and the beliefs set free our wills."

-William James, The Energies of Man (1907, p. 14) (1)

An intriguing finding in recent years is that the short-term ingestion of glucose can improve a variety of basic cognitive and self-regulatory functions including episodic memory, information processing, attention, and self-control (2–5). For instance, studies show that the ingestion of glucose can prevent the drop in self-control performance that can otherwise follow the exertion of self-control (6–8), improving such things as persistence and the inhibition of impulses.

In suggesting a close relationship between glucose and cognitive and self-regulatory outcomes, these findings raise fundamental questions about how physiological and psychological processes intersect. Popular theories suggest that glucose directly fuels brain functions, which would otherwise suffer from a lack of glucose (9–11). These theories can be taken to suggest that optimal performance on everyday cognitive and self-regulatory tasks requires frequent glucose boosts.

Given the centrality of cognitive performance and self-regulation for human functioning and welfare in general, it would be striking if these functions were so fragile as to depend to a significant extent on the short-term ingestion of glucose (12, 13). Research shows that various processes in the body (such as glucose release from the liver) assure that under normal conditions the brain has ample energy supplies for neuronal functioning (14). Moreover, numerous studies show that self-control performance can be restored by various psychological manipulations (e.g., positive mood, mindfulness meditation) without glucose ingestion (15–18). Taken together, these findings imply that brain functions are unlikely to depend on the short-term intake of glucose (14, 19). Why then does glucose ingestion improve self-control performance?

In contrast to the "brain-fueling" hypothesis, we hypothesized that a culturally shaped belief common in modern society creates conditions in which glucose facilitates cognitive performance and self-regulation. If this is the case, it would mean that many of the limits in self-control attributed to a lack of glucose are imposed largely by our society and ourselves. Our reasoning is consistent with the classic theorizing of William James, who wrote, "We live subject to inhibition by degrees of fatigue which we have come only from habit to obey" (1, p. 5).

Is it only from habit—stemming from a common cultural belief—that the ingestion of glucose affects subsequent cognitive and self-regulatory performance? With a particular focus on self-control, we hypothesized that the pervasive belief that willpower is limited and easily depleted can cause people to become dependent on glucose boosts for optimal functioning. This belief, which we call a limited resource theory of willpower, may sensitize people to cues about their available resources and their capacity to sustain a high level of self-control. Glucose ingestion and the physiological processes it triggers may serve as one such cue, signaling to people who believe that willpower is highly limited that they have the capacity to sustain effort.

How might glucose ingestion signal people with a limited resource theory that they have sufficient resources? One route suggested by previous research involves peripheral sensory receptors (e.g., in the mouth and digestive system), which activate dopaminergic pathways connected to reward regions in the brain (20, 21). For instance, recent studies find that merely rinsing the mouth with glucose without ingesting it can improve self-control performance (22-24). Thus, people who have ingested glucose may perform better because these peripheral cues signal the likely availability of energy, motivating them to sustain effort on difficult tasks (25-27). In the present research, we hypothesized that such cues are relevant only for people who think that willpower is a limited resource, because only these people are concerned about the availability of mental resources and expect that their capacity for self-control will diminish as a consequence of the exertion of self-control.

# **Significance**

The present research provides critical new findings about the role of glucose ingestion in self-control and cognitive performance. It argues against the popular view that self-control depends on a limited physiological resource (blood glucose) that is depleted by even brief acts of self-control and is restored by glucose consumption. Instead, the results highlight the critical role of beliefs about willpower in self-control performance.

Author contributions: V.J., G.M.W., and C.S.D. designed research; V.J. and K.B. performed research; V.J. analyzed data; and V.J., G.M.W., and C.S.D. wrote the paper.

The authors declare no conflict of interest.

See QnAs on page 14818.

<sup>1</sup>To whom correspondence may be addressed. E-mail: v.job@psychologie.uzh.ch or dweck@stanford.edu.

Our proposal draws on past research that examined people's beliefs about the nature of willpower (28). One belief, as noted above, is the belief that willpower is limited and easily depleted (assessed with questions like "After a strenuous mental activity, your energy is depleted and you must rest to get it refueled again"). The other belief, which we call the nonlimited resource theory,\* is the idea that willpower is not easily used up but can even be activated through the exertion of self-control (e.g., "After a strenuous mental activity, you feel energized for further challenging activities"). Job et al. (28) found that only people with a limited resource theory performed more poorly on cognitive and self-control tasks as demands on self-control accumulated. People who believed—or who had been led to believe—that willpower is nonlimited continued to perform well on a series of tasks regardless of whether they had previously exerted self-

Importantly, this past research provides initial evidence that people with a limited resource theory perform worse after a demanding task because they are sensitive to cues about the availability of mental resources. Although people induced to hold a limited resource theory and a nonlimited theory of willpower found an initial demanding task equally fatiguing, only for those with the limited resource theory did the extent to which they found the task fatiguing predict worse performance on the next self-control task.

If a limited resource theory sensitizes people to cues about the availability of resources, one such cue could be glucose and the physiological response it triggers (22). If so, only people with a limited resource theory about willpower should exhibit glucosedependent self-control performance. By contrast, people with a nonlimited theory of willpower should perform well regardless of whether they have consumed glucose or not.

Moreover, if it is really the belief that accounts for differences in the reaction to glucose ingestion and not a preexisting difference between groups (e.g., in glucose tolerance), then the same findings should emerge both when willpower theories are measured as an individual difference and when they are manipulated experimentally.

# **Overview of Studies**

Three experiments tested the joint effect of lay theories about willpower and glucose ingestion on self-control performance following an initial demanding task. Lay theories about willpower were measured in experiment 1 and manipulated in experiments 2 and 3 to test their causal effect. In experiment 3, the belief that one had ingested sugar was additionally manipulated to see whether the mere belief would have the same effect as actually ingested glucose. Across all studies, we predicted that only people with a limited resource theory of willpower would show poor performance following a demanding task and improved performance with the ingestion of glucose.

### **Experiment 1**

Experiment 1 tested the effects of ingesting a sugar drink as opposed to an artificially sweetened drink on self-control after a demanding task. We predicted, as noted, that this effect would differ as a function of people's lay theory about willpower. Participants (n = 87) were recruited for a study on perception of food and tasks. Following past studies, they were asked not to eat or drink anything but water in the 2 h before the study (8, 9). During the session, participants first completed several scales including the implicit theories about willpower scale (six items)

(28). Next, they drank and evaluated lemonade sweetened with either sugar (140 calories) or a sugar substitute (0 calories). We allowed 10 min to pass before the key dependent measure (the time prescribed by past research for glucose to exert its physiological effect) (9). During this time, all participants completed a demanding self-control task that required them to override a previously established habit (crossing out every "e" in a text) based on a more complex rule that required them to cross out some "e's" but not others (29, 30). Finally, as the primary outcome, participants completed a computer-based Stroop task, a frequently used measure of self-control (31). Color words appeared on a screen in a font color that was either congruent (48 trials) or incongruent (48 trials) with the color name. Participants were instructed to identify as quickly as possible the font color. When the word-color combination is incongruent (e.g., the word "green" written in red), participants must inhibit the interfering word meaning to respond with the correct font color. As a measure of self-control performance on the Stroop task, we examined the difference in reaction time between congruent and incongruent trials (Stroop interference).

Confirming the success of random assignment, there were no differences between the sugar and nonsugar conditions in participants' theories of willpower or any other variable assessed before the tasting task. However, although participants could not detect whether they had consumed a sugar or a nonsugar beverage ( $\chi^2$  < 1), they liked the sugar drink (mean = 4.66, SD = 1.45) more than the sugar-substitute drink (mean = 3.67, SD = 1.53) [t(85) = 3.15, P = 0.002]. We therefore included the liking of the beverage as a covariate in our analyses. Including this covariate did not alter the results.

A hierarchical regression analysis of Stroop interference was conducted with control variables in the first block, experimental condition (sugar = 0, nonsugar = 1) and lay theories about willpower (centered) in the second block, followed by their interaction term in the third block.

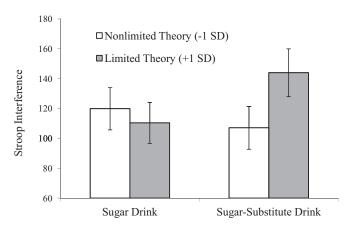
Neither the main effect of drink condition nor the main effect of lay theories about willpower was significant; their interaction, however, was significant  $[b = 30.62, se_b = 14.56, \Delta R^2 = 0.05, t(78) =$ 2.10, P = 0.04]. Fig. 1 displays Stroop interference as a function of drink condition and willpower theory (for participants 1 SD above and below the mean). Participants with a limited resource theory who consumed the nonsugar drink show greater Stroop interference than the other three groups. A simple slopes analysis yielded a significant effect of drink condition for participants with a limited resource theory  $[b = 43.34, se_b = 20.52, t(78) =$ 2.11, P = 0.04]. Their self-control performance was better in the sugar condition than in the nonsugar condition. However, participants with a nonlimited theory showed no difference between the sugar and nonsugar conditions [t(78) < 1]. If anything, they performed more poorly in the sugar condition. Further, theories about willpower predicted Stroop performance within the nonsugar condition  $[\hat{b} = 21.72, se_b = 10.77, t(78) = 2.02, P = 0.05].$ Without sugar, participants with a limited theory performed more poorly than those with a nonlimited theory. Within the sugar condition, theories about willpower were not related to performance  $[t(78) \le 1]$ .

These results demonstrate that the effect of glucose on selfcontrol after a demanding task depends on people's theories

<sup>\*</sup>The term nonlimited should not be confused with unlimited. People with a nonlimited theory of willpower reject the view that willpower is highly constrained and easily depleted (e.g., by a relatively modest act of mental exertion). However, such people do not necessarily view willpower as limitless and are not immune to depletion from highly strenuous tasks of long duration.

<sup>&</sup>lt;sup>†</sup>First, age was controlled for, because it is known to predict Stroop performance (32). In the third block, it had a marginal effect [ $\beta = -0.15$ , t(79) = -1.39, P = 0.17]. Second, we included a dummy variable for the two laboratory rooms where participants were seated. The rooms differed in the intrusion of outside noise, which may explain a slight difference in Stroop performance between them  $[\beta = -0.20, t(79) = -1.86, P = 0.07]$ . Finally, accuracy (the total number of errors on the Stroop task) was included [ $\beta = 0.22$ , t(78) = 2.10, P = 0.04] to control for speed-accuracy tradeoffs.

<sup>&</sup>lt;sup>‡</sup>The same analyses with accuracy as the dependent variable did not yield significant results either in experiment 1 or in experiment 3



**Fig. 1.** Mean Stroop interference (reaction time to incongruent trials – reaction time to congruent trials) in milliseconds as a function of drink condition and implicit theories about willpower at  $\pm 1$  SD (experiment 1).

about willpower. Only people with a limited theory of willpower performed better after consuming glucose.

### **Experiment 2**

Experiment 2 manipulated theories about willpower to test their causal effect. It also sought to extend our findings to a different measure of cognitive performance. Theories of willpower were manipulated by having participants (n = 62) complete a biased eight-item questionnaire that was altered from the original questionnaire by adding words like "can" or "sometimes" to foster agreement with either a limited theory (e.g., "Working on a strenuous mental task can make you feel tired such that you need a break before accomplishing a new task.") or a nonlimited theory (e.g., "Sometimes, working on a strenuous mental task can make you feel energized for further challenging activities.") (28). Next, participants completed the same tasting task as in experiment 1, followed by a 10-min task requiring self-control. For the latter task, participants wrote about a recent trip without using the letters "a" or "n" (33, 34). As the dependent measure, participants were then given eight moderately difficult nonverbal IQ problems. Each problem contained a series of geometric figures. Participants were asked to identify from a set of possible solutions the figure that completed the series. This type of intellectual performance requires active self-regulation and is particularly susceptible to decrements after self-control exertion (35). Participants had 20 s to find the correct solution to each IQ problem. The number of problems answered incorrectly served as the measure of (poor) self-control performance. By using a different task to tax self-control and a different dependent measure of self-control, experiment 2 ensures that the effects observed are not specific to the tasks used in experiment 1.

As in experiment 1, participants were unable to detect what kind of beverage they had consumed [ $\chi^2(1) = 1.10$ , P = 0.29]. In addition, in this study, there was no effect of sugar vs. nonsugar on participants' reported liking of the beverage [t(60) = 1.11, P = 0.27].

To test whether the theories of willpower manipulation moderated the effects of sugar, we conducted an ANOVA on the total number of failed IQ problems. The predicted interaction was significant  $[F(1,58) = 5.16, P = 0.03, \eta^2 = 0.08; \text{ Fig. 2}]$ . Paralleling the results of experiment 1, simple-effects analyses revealed that participants in the limited theory condition performed more poorly in the nonsugar condition than in the sugar condition  $[F(1,58) = 6.32, P = 0.01, \eta^2 = 0.10]$ . However, participants in the nonlimited theory condition showed no effect of drink condition  $[F(1,58) = 0.52, P = 0.47, \eta^2 = 0.01]$ . Further, within the sugar-substitute condition, participants in the nonlimited theory condition performed better than participants in

the limited theory condition  $[F(1,58) = 6.47, P = 0.01, \eta^2 = 0.10]$ . In the sugar condition, there was no effect of induced theory  $[F(1,58) = 0.29, P = 0.59, \eta^2 = 0.01]$ .

The results replicate experiment 1, show that the effect of will-power theories on responses to glucose ingestion is causal, and extend the effect to another measure of cognitive performance.

# **Experiment 3**

The major aim of experiment 3 was to replicate the findings of experiments 1 and 2 and to examine the impact of beliefs about the glucose content of the beverage. We suggested that a limited theory sensitizes people to cues that can tell them about the availability or nonavailability of resources that might be relevant to the exertion of self-control, such as feelings of fatigue (28) and the ingestion of glucose (experiments 1 and 2). Experiment 3 tested whether the belief that one has consumed sugar would have the same effect as actually consuming sugar and improve self-control performance among people with a limited theory about willpower.§ Would a limited willpower theory sensitize people to both top-down cues (the belief that one has consumed sugar) and bottom-up cues (bodily cues that might result from the ingestion of sugar) or would it sensitize people to bodily cues alone (22)? At the same time, the study tests whether a nonlimited theory of willpower liberates people from a dependence on both kinds of cues.

Additionally, we removed the restriction that participants not eat or drink for 2 h before the study to make the findings more widely applicable. Removing the restriction also provided a more stringent test of our hypothesis that those with a limited will-power theory are sensitive to local cues, because participants were not deprived of glucose at the start of the study and any deficit in willpower would come solely from their experience with the depleting task.

Participants (n = 154) completed one of the two versions of the biased questionnaire to manipulate their theories about willpower. Then they performed the tasting task (consuming a sugar or sugar-substitute drink). Fully crossed with the drink manipulation used in experiments 1 and 2 was a third manipulation. Participants were told that the drink contained either sugar or a sugar substitute. During the subsequent 10 min, all participants performed a thought suppression task requiring selfcontrol. They were asked to write down all their thoughts on a piece of paper without thinking about a white bear (36). As in experiment 1, participants then completed a Stroop task as the dependent measure of self-control performance. Finally, they completed a manipulation check for the sugar-expectation manipulation. When asked whether they believed the drink was flavored with sugar or a sugar substitute, all participants agreed with their assigned sugar-expectation description.

There was no effect of induced theories or beliefs about sugar (or their interaction) on liking of the beverage, and the two beverages did not differ in how much they were liked.

We entered the Stroop interference scores into a 2 (drink condition: nonsugar vs. sugar)  $\times$  2 (theory condition: non-limited vs. limited)  $\times$  2 (sugar-expectation condition: nonsugar vs. sugar) ANOVA. Replicating experiments 1 and 2, there was

<sup>&</sup>lt;sup>§</sup>In experiments 1 and 2, participants were asked at the end of the study whether they thought the beverage contained sugar or a sugar substitute. These retrospective reports did not predict performance or interact with theories about willpower or altrose ingestion.

<sup>&</sup>lt;sup>4</sup>The thought suppression task was followed by several questions about participants' overall mood. There were no effects of the experimental manipulations on these questions and they were unrelated to subsequent self-control performance.

 $<sup>^{\</sup>parallel}$ To follow the same analytic approach as study 1, analyses controlled for age and accuracy on the Stroop task. In study 3, these were not significant covariates [F(1,139) < 1] and removing them does not change the results. We did not control for different laboratory rooms, because all participants worked in cubicles in the same room.

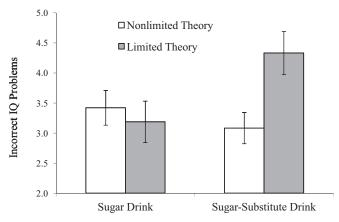


Fig. 2. Mean number of incorrect IQ problems as a function of drink condition and induced theory about willpower condition (experiment 2).

a significant interaction between theory condition and drink condition  $[F(1,139) = 5.28, P = 0.02, \eta^2 = 0.04; Fig. 3]$ . Participants in the limited theory condition showed better Stroop performance when they had consumed glucose compared with sugar substitute  $[F(1,139) = 6.53, P = 0.01, \eta^2 = 0.04]$ . For participants in the nonlimited theory condition, the glucose content of the drink did not affect Stroop performance [F(1,139) < 1]. Within the sugar-substitute condition, participants in the nonlimited theory condition outperformed participants in the limited theory condition  $[F(1,139) = 4.45, P = 0.04, \eta^2 = 0.03]$ . In the sugar condition, there was no effect of induced theory [F(1,139)]1.15, P = 0.29,  $\eta^2 = 0.01$ ].

The main effect of the sugar expectation condition and its interactions with both drink condition and theory condition were all non significant [Fs(1,141) < 1]. Those with a limited willpower theory were not swayed by explicit information about whether they had ingested glucose. They were swayed only by internal cues that resulted from the consumption of a drink with or without sugar.\*\*

Replicating experiment 2, experiment 3 shows that people led to think of willpower as reliant on a limited resource became dependent on glucose: they exerted self-control more successfully after having consumed glucose than not and they performed worse without glucose than participants led to think of willpower as nonlimited. Furthermore, the data indicate that for people with a limited resource theory, just believing that they had consumed sugar did not improve performance. They seem to be sensitive specifically to internal signals about the availability of resources.

# **General Discussion**

This research shows that a seemingly basic physiological process, the effect of glucose ingestion on self-control, depends on cultural beliefs about the nature of willpower. Replicating past research, we found that glucose ingestion can improve self-control and cognitive performance following the exertion of self-control (8). However, this effect occurred only when people endorsed the theory that willpower relies on a limited resource or had been led to endorse this belief experimentally. When people believed instead that willpower is not limited (experiment 1) or when they had been led to endorse this belief (experiments 2 and 3), they did not need glucose to sustain high levels of self-control performance. A nonlimited theory of willpower liberates people from the need for constant glucose boosts to exert self-control successfully. Put the other way around, the performance enhancing effect of glucose arises in part because people behave in the context of a cultural belief that willpower is limited and readily depleted.

These results provide compelling evidence against the theory that self-control really does rely on a limited physiological resource that is depleted by even brief acts of self-control and is restored by glucose consumption (8, 11). Again, only those who believe that willpower relies on a limited resource show poor performance without sugar and a replenishment effect with sugar. We suggest that those who believe that willpower is not highly limited show no replenishment effect when given sugar because they do not need one and/or because they are not vigilant for cues about the availability of mental energy. Future research may further analyze and test these mechanisms. However, by demonstrating that glucose boosts are not necessary for people with a nonlimited resource theory, our results suggest that failures in self-control, at least in the normal course of events, do not result from a fixed physiological constraint involving a shortage in the supply of glucose.

This conclusion should not be taken to imply that glucose is irrelevant to human functioning. We do not doubt that glucose is the major fuel of cerebral processes (14, 37). Indeed, because the brain cannot afford to run out of glucose, the body contains redundant mechanisms to ensure its supply (14, 19, 38).

The implication that people do not need frequent sugar boosts to self-regulate effectively is especially important in a society that faces an epidemic of obesity and glucose-related disorders (e.g., type II diabetes) (39, 40). The present findings suggest that cultivating a culture in which people understand that willpower is not highly limited but rather self-generating—teaching that selfcontrol begets self-control—may liberate people from the need for frequent sugar boosts or a dependence on other momentary internal or external cues that signal the availability of resources in their everyday lives (e.g., hunger, hours of sleep, time of the day, social conventions to take a break). Previous research has shown that it is possible to change people's beliefs about the malleability of other aspects of the self, such as intelligence and personality. and that doing so can improve intellectual and interpersonal

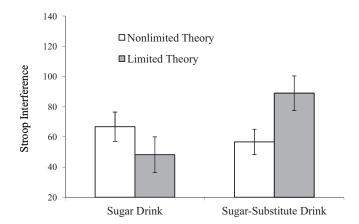


Fig. 3. Mean Stroop interference (reaction time to incongruent trials - reaction time to congruent trials) in milliseconds as a function of drink condition and induced theory about willpower condition (experiment 3).

<sup>\*\*</sup>Although there was no effect of beliefs about sugar consumption on Stroop interference (reaction time to incongruent - congruent trials), an interesting pattern emerged on reaction times overall. Analysis across all trials with HLM yielded a significant three-way interaction between theory condition (nonlimited = 0, limited = 1), drink condition (nonsugar = 0, sugar = 1), and sugar expectation condition (nonsugar = 0, sugar = 1) [b = 43.88,  $se_b = 15.17$ . t(11800) = 2.89. P = 0.004]. Being told that the drink contained sugar made participants with a limited theory who had in fact consumed a diet beverage respond faster overall  $[b = -38.64, se_b = 8.31, t(2811) = -4.65, P = 0.001]$ . However, it did not affect their capacity for self-control, as shown by the null effect of the sugar expectation condition on Stroop interference

outcomes in a relatively enduring way (41–43). Future research should test whether interventions that foster a nonlimited theory of willpower can help people sustain high levels of self-control in important real-world settings.

Is just believing that willpower is not highly limited sufficient for successful self-control? Certainly not, but it may be an important ingredient. People also need effective self-regulation strategies to put this understanding to work. Such strategies might involve arranging situations to minimize temptations (e.g., keeping junk food out of the house; blocking Facebook while trying to study) or planning in advance when, where, and how to act or respond to difficulties (e.g., "If I feel like having a chocolate snack I'll go and get a fruit cup.") (44–47). With a nonlimited mindset and effective strategies, people may exert self-control over an extended period without frequent glucose boosts. As William James (1) suggested more than a century ago, people have far greater capacity to exert self-control than they may believe—or than a simple glucose model would suggest.

### Methods

**Experiment 1.** Participants and design. Eighty-seven students at a US university (50 females,  $M_{\rm age} = 20.83$ ) participated in a "study on food and task perception" in exchange for course credit or \$10. Participants were asked not to eat or drink anything but water for 2 h before the study. There were two independent variables: participants' implicit theory of willpower (measured) and glucose vs. nonglucose ingestion (manipulated).

Procedure. Participants took part individually. The procedure followed past studies on glucose ingestion and self-control (8, 10). Instructions and tasks were presented on a computer to ensure standardization across participants. First, participants provided informed consent and demographic information, reported their current hunger and thirst, reported when and what they last ate and drank, and completed several scales. Embedded among these was the theories about willpower scale (six items) (28). Items included "After a strenuous mental activity your energy is depleted and you must rest to get it refueled again" (limited theory) and "Your mental stamina fuels itself; even after strenuous mental exertion you can continue doing more of it" (nonlimited theory) (1 = strongly agree, 6 = strongly disagree). Items referring to the limited theory were reverse-scored so that higher values represent greater agreement with the limited resource theory ( $\alpha$ = 0.81, mean = 4.17, SD = 0.74).

Next, following past research (8), participants drank 14 oz of Kool-Aid lemonade described only as "a beverage." The drink was sweetened with either sugar (140 calories) or a sugar substitute (Splenda; 0 calories). To bolster the cover story, participants then evaluated the drink's taste and appearance.

Again following past research, we allowed 10 min to pass before the key dependent measure (the time prescribed by past research to allow glucose to exert its physiological effects) (10). During this time, all participants completed a task used in previous research, which requires people to exert self-control (18, 29, 30). This paper-and-pencil task, described as a "stimulus detection task," consisted of two parts each lasting 5 min. First, all participants crossed out every "e" on a page of typewritten text; this is designed to establish a behavioral pattern. Next, they performed a version of the task with complex rules that required them to inhibit the previously established response in certain instances (e.g., not to cross out "e's" followed by vowels).

Finally, participants completed a computer-based Stroop task, which provided the critical self-control outcome. Color words appeared on the screen (red, green, yellow, blue) in a font color that was either congruent or incongruent with the meaning of the word. On each of 96 trials (48 incongruent), participants were instructed to press a key marked with the color the word was written in. On incongruent trials, the meaning of the word interferes with naming its color and has to be suppressed. Only correct Stoop trials (95%) were included in the analysis. Data were corrected on the trial level (i.e., identifying outlying trials within each individual) and on the group level (i.e., identifying outliers on Stroop interference). Outlying trials were defined as ≥3 SDs from each individual's mean within each trial category (congruent and incongruent) and were removed from analyses. Removing outlying trials led to the exclusion of 1.08% of all correct trials (48). Stroop interference was calculated by subtracting the mean reaction time for congruent trials from the mean reaction time for incongruent trials. Two participants were identified as statistical outliers on the Stroop interference score, >3 SDs above the mean, and removed from analyses.

At the end of the study, participants were asked whether they thought the beverage they had drunk contained sugar or a sugar substitute and what they thought the study was about; no participant guessed the study's purpose. Finally, participants were debriefed and reimbursed.

**Experiment 2.** Participants. Sixty-two members of a Swiss university participant pool (40 females;  $M_{\rm age} = 25.62$ ) took part in exchange for 10 Swiss francs. As in experiment 1, participants were asked not to eat or drink anything but water in the 2 h before the study.

Materials and procedure. First, we manipulated lay theories about willpower. Following a procedure validated in past research (28), participants completed a biased eight-item questionnaire (translated into German) formulated to foster agreement with either a limited theory (e.g., "Working on a strenuous mental task can make you feel tired such that you need a break before accomplishing a new task") or a nonlimited theory (e.g., "Sometimes, working on a strenuous mental task can make you feel energized for further challenging activities") (1 = strongly agree, 6 = strongly disagree). One-sample t tests comparing the mean in each condition to the scale midpoint (3.50) indicated that participants agreed with the suggested theory in both the limited theory condition [mean = 2.19; t(31) = -12.63, P < 0.001] and the nonlimited theory condition [mean = 2.32; t(30) = -9.00, P < 0.001].

Next, participants completed the same tasting task as in experiment 1, followed by a 10-min writing task, used in previous research that require self-control (33, 34). Participants wrote about a recent trip without using the letters "a" or "n."

As the dependent measure, participants were then given eight moderately difficult IQ problems. They were asked to select which of five figures best completed a series of figures, with 20 s allotted to each problem. The number of IQ problems not answered correctly served as the measure of poor self-control performance (35).

As in experiment 1, participants then reported whether they thought the beverage they had drunk contained sugar or a sugar substitute, completed the suspicion check, and were debriefed.

**Experiment 3.** Participants. One hundred fifty-four German students (128 female,  $M_{\rm age}$  = 22.78) took part in a study on "perception of tastes and tasks" in exchange for 5 Euros.

Procedure. As in experiment 2, participants were randomly assigned to complete one of the two versions of the biased questionnaire to manipulate lay theories about willpower. They then performed the tasting task. Fully crossed with the drink manipulation used in experiments 1 and 2 (i.e., sugar vs. sugar substitute) was a third manipulation. Participants were told the drink contained either sugar or a sugar substitute. As in the previous studies, they then drank the full beverage before evaluating it. During the subsequent 10 min, all participants performed a task requiring self-control. They were asked to write down all their thoughts on a piece of paper without thinking about a white bear (36). Every time they thought of a white bear they were asked to make a mark in the margin of the paper.

Finally, participants completed a Stroop task, which was slightly altered from that used in experiment 1. The proportion of incongruent trials was reduced to one-third to make a correct response on these trials more difficult (49, 50). To keep the number of incongruent and congruent trials equal, we therefore included control trials in which only a colored square appeared. In total, participants completed 130 trials, 10 practice trials followed by 40 trials of each kind (congruent, incongruent, and control) in a random order. Only reaction times for correct trials were included in the analysis. Reaction times were trimmed as in experiment 1, which led to the exclusion of 1.37% of all correct trials. Stroop interference was calculated by subtracting the mean reaction time for congruent trials from the mean reaction time for incongruent trials. Five participants were identified as statistical outliers and removed from analyses (two were >3 SDs above the mean in the Stroop interference; three answered fewer than half of the incongruent trials correctly).

At the end of the study, participants were asked what they thought the study was about; no participant guessed the study's purpose. In addition, a manipulation check confirmed that all participants believed the manipulation of the description of the drink (i.e., as containing sugar vs. a sugar substitute).

**ACKNOWLEDGMENTS.** We thank Susanne Anrig, Krishna Savani, Martin Sutnar, Ariane Wepfer, and Rebecca Wheeler for invaluable assistance. This research was supported by Swiss National Science Foundation Fellowship PZ00P1-131858 (to V.J.).

- 1. James W (1907) The energies of men. Science 25(635):321-332.
- 2. Leigh Gibson E, Green MW (2002) Nutritional influences on cognitive function: Mechanisms of susceptibility. Nutr Res Rev 15(1):169-206.
- 3. Hoyland A, Lawton CL, Dye L (2008) Acute effects of macronutrient manipulations on cognitive test performance in healthy young adults: A systematic research review. Neurosci Biobehav Rev 32(1):72-85.
- 4. Messier C (2004) Glucose improvement of memory: A review. Eur J Pharmacol 490(1-3):33-57.
- 5. Smith MA. Riby LM. Eekelen JAM. Foster JK (2011) Glucose enhancement of human memory: A comprehensive research review of the glucose memory facilitation effect. Neurosci Biobehav Rev 35(3):770-783.
- 6. Dewall CN, Baumeister RF, Gailliot MT, Maner JK (2008) Depletion makes the heart grow less helpful: Helping as a function of self-regulatory energy and genetic relatedness. Pers Soc Psychol Bull 34(12):1653-1662.
- 7. Gailliot MT, Peruche BM, Plant EA, Baumeister RF (2009) Stereotypes and prejudice in the blood: Sucrose drinks reduce prejudice and stereotyping. J Exp Soc Psychol 45(1):
- 8. Gailliot MT, et al. (2007) Self-control relies on glucose as a limited energy source: Willpower is more than a metaphor. J Pers Soc Psychol 92(2):325-336.
- 9. Donohoe RT, Benton D (2000) Glucose tolerance predicts performance on tests of memory and cognition. Physiol Behav 71(3-4):395-401.
- 10. Donohoe RT, Benton D (1999) Blood glucose control and aggressiveness in females. Pers Individ Dif 26(5):905-911.
- 11. Gailliot MT, Baumeister RF (2007) The physiology of willpower: Linking blood glucose to self-control. Pers Soc Psychol Rev 11(4):303-327.
- 12. Beedie CJ. Lane AM (2012) The role of glucose in self-control: Another look at the evidence and an alternative conceptualization. Pers Soc Psychol Rev 16(2):143-153.
- 13. Kurzban R (2010) Does the brain consume additional glucose during self-control tasks? Evol Psychol 8(2):244-259
- 14. Peters A, et al. (2004) The selfish brain: Competition for energy resources. Neurosci Biobehav Rev 28(2):143-180.
- Clarkson JJ, Hirt ER, Jia L, Alexander MB (2010) When perception is more than reality: The effects of perceived versus actual resource depletion on self-regulatory behavior. I Pers Soc Psychol 98(1):29-46
- 16. Egan PM, Hirt ER, Karpen SC (2012) Taking a fresh perspective: Vicarious restoration as a means of recovering self-control. J Exp Soc Psychol 48(2):457–465.
- 17. Friese M, Messner C, Schaffner Y (2012) Mindfulness meditation counteracts selfcontrol depletion. Conscious Cogn 21(2):1016-1022.
- 18. Tice DM, Baumeister RF, Shmueli D, Muraven M (2007) Restoring the self: Positive affect helps improve self-regulation following ego depletion. J Exp Soc Psychol 43(3):
- 19. Coker RH, Kjaer M (2005) Glucoregulation during exercise: The role of the neuroendocrine system. Sports Med 35(7):575-583.
- 20. Berridge KC. Robinson TE (1998) What is the role of dopamine in reward: Hedonic impact, reward learning, or incentive salience? Brain Res Brain Res Rev 28(3):309–369.
- 21. Kringelbach ML (2004) Food for thought: Hedonic experience beyond homeostasis in the human brain. Neuroscience 126(4):807-819.
- 22. Molden DC, et al. (2012) Motivational versus metabolic effects of carbohydrates on self-control. Psychol Sci 23(10):1137-1144.
- 23. Hagger MS, Chatzisarantis NLD (2013) The sweet taste of success: The presence of glucose in the oral cavity moderates the depletion of self-control resources. Pers Soc Psychol Bull 39(1):28-42.
- 24. Sanders MA, Shirk SD, Burgin CJ, Martin LL (2012) The gargle effect: Rinsing the mouth with glucose enhances self-control. Psychol Sci 23(12):1470-1472.
- 25. Inzlicht M, Schmeichel BJ (2012) What is ego depletion? Toward a mechanistic revision of the resource model of self-control. Perspect Psychol Sci 7(5):450-463.
- 26. Scholey AB, Sünram-Lea SI, Greer J, Elliott J, Kennedy DO (2009) Glucose enhancement of memory depends on initial thirst. Appetite 53(3):426-429.

- 27. Wang XT, Dvorak RD (2010) Sweet future: Fluctuating blood glucose levels affect future discounting. Psychol Sci 21(2):183-188.
- 28. Job V, Dweck CS, Walton GM (2010) Ego depletion—Is it all in your head? Implicit theories about willpower affect self-regulation. Psychol Sci 21(11):1686-1693.
- 29. Baumeister RF, Bratslavsky E, Muraven M, Tice DM (1998) Ego depletion: Is the active self a limited resource? J Pers Soc Psychol 74(5):1252-1265.
- 30. Wheeler SC, Briñol P, Hermann AD (2007) Resistance to persuasion as self-regulation: Ego-depletion and its effects on attitude change processes. J Exp Soc Psychol 43(1): 150-156
- 31. Inzlicht M, Gutsell JN (2007) Running on empty: Neural signals for self-control failure. Psychol Sci 18(11):933-937
- 32. West R, Alain C (2000) Age-related decline in inhibitory control contributes to the increased Stroop effect observed in older adults. Psychophysiology 37(2):179–189.
- 33. Schmeichel BJ (2007) Attention control, memory updating, and emotion regulation temporarily reduce the capacity for executive control. J Exp Psychol Gen 136(2): 241-255
- 34. Schmeichel BJ, Harmon-Jones C, Harmon-Jones E (2010) Exercising self-control increases approach motivation. J Pers Soc Psychol 99(1):162-173.
- 35. Schmeichel BJ, Vohs KD, Baumeister RF (2003) Intellectual performance and ego depletion: Role of the self in logical reasoning and other information processing. J Pers Soc Psychol 85(1):33-46.
- 36. Wegner DM, Schneider DJ, Carter SR, 3rd, White TL (1987) Paradoxical effects of thought suppression. J Pers Soc Psychol 53(1):5-13.
- 37. Attwell D, Laughlin SB (2001) An energy budget for signaling in the grey matter of the brain. J Cereb Blood Flow Metab 21(10):1133-1145.
- 38. Hitze B, et al. (2010) How the selfish brain organizes its supply and demand. Front Neuroeneraetics 2(7):1-13.
- 39. Wang Y, Beydoun MA, Caballero B, Kumanyika SK (2008) Will all Americans become overweight or obese? Estimating the progression and cost of the US obesity epidemic. Obesity 16(10):2323-2330.
- 40. Wild S, Roglic G, Green A, Sicree R, King H (2004) Estimates for the year 2000 and projections for 2030. Diabetes Care 27(5):1047-1053.
- 41. Aronson J, Fried CB, Good C (2002) Reducing the effects of stereotype threat on African American college students by shaping theories of intelligence. J Exp Soc Psychol 38(2):113-125.
- 42. Blackwell LS, Trzesniewski KH, Dweck CS (2007) Implicit theories of intelligence predict achievement across an adolescent transition: A longitudinal study and an intervention. Child Dev 78(1):246-263
- 43. Yeager DS, Trzesniewski KH, Dweck CS (2013) An implicit theories of personality intervention reduces adolescent aggression in response to victimization and exclusion. Child Dev 84(3):970-988.
- 44. Duckworth AL, Grant H, Loew B, Oettingen G, Gollwitzer PM (2011) Self-regulation strategies improve self-discipline in adolescents: Benefits of mental contrasting and implementation intentions, Educ Psychol UK 31(1):17-26.
- 45. Magen E, Gross JJ (2007) Harnessing the need for immediate gratification: Cognitive reconstrual modulates the reward value of temptations. Emotion 7(2):415-428.
- 46. Stadler G, Oettingen G, Gollwitzer PM (2010) Intervention effects of information and self-regulation on eating fruits and vegetables over two years. Health Psychol 29(3):274-283.
- 47. Webb TL, Sheeran P (2003) Can implementation intentions help to overcome egodepletion? J Exp Soc Psychol 39(3):279-286.
- 48. Salvatore J, Shelton JN (2007) Cognitive costs of exposure to racial prejudice. Psychol Sci 18(9):810-815.
- 49. Carter CS, et al. (2000) Parsing executive processes: Strategic vs. evaluative functions of the anterior cingulate cortex. Proc Natl Acad Sci USA 97(4):1944-1948.
- 50. Logan GD, Zbrodoff NJ (1979) When it helps to be misled: Facilitative effects of increasing the frequency of conflicting stimuli in a Stroop-like task. Mem Cognit 7(3):